# Goldman Sachs Spółek Dywidendowych Rynków Wschodzących

#### **FUND DESCRIPTION**

Fund type	equity
Participation unit category	W
Fund inception date	23.11.2009
Assets (30.11.2024)	95 mln PLN
Participation unit value	164.36 PLN

Benchmark	none
Management fee	0.60%
Performance fee	n/a
Maximum distribution fee	n/a
SFDR Classification	Article 8
Master fund	Goldman Sachs Emerging Markets Equity Income

#### **ABOUT THE FUND**

Goldman Sachs Spółek Dywidendowych Rynków Wschodzących invests up to 100% of the assets in the underlying foreign fund Goldman Sachs Emerging Markets Equity Income. The underlying fund's assets can be invested in stocks of companies whose headquarters or main operations are located in any emerging or developing market, and which offer attractive dividend yields. Moreover, the fund promotes environmental or social characteristics, as described in Article 8 of the SFDR regulation.

# HOW WE MANAGE

- Stocks in the portfolio of the underlying fund are selected based on fundamental analysis, taking into account environmental, social and corporate governance (ESG) factors,
- Latin America, Asia (excluding Japan), Eastern Europe, the Middle East and Africa - companies from these countries can be present in the underlying fund's portfolio,
- the underlying fund is actively managed and its benchmark is MSCI Emerging Markets (NR) index. The objective of the underlying fund is not to mirror this benchmark. The underlying fund's investments may materially deviate from the benchmark,
- alongside the underlying fund, under the terms specified in the prospectus, we also have the possibility to invest assets in other financial instruments.

# FOR WHOM

This fund is for those who:

- want to invest for no less than 5-year period,
- expect high returns,
- accept a medium risk class of the fund,
- reckon with the possibility of fluctuations in the value of their investments, especially in the short term, including the risk of losing some of the amount invested.

Worth to know: you can read more about Goldman Sachs Spółek Dywidendowych Rynków Wschodzących in the prospectus, key information document and disclosures related to sustainability issues. We publish all mentioned documents at www.gstfi.pl.

# **INVESTMENT RISK**

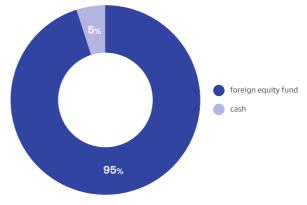


The risk profile is determined based on the methodology used in the Key Information Document (KID) and is current as at the date of this Factsheet. Historical data used to assign the risk category cannot predict the future risk profile of the fund. The fund objective does not include achieving the relevant risk category. The risk and return profile may change in the future. The lowest risk category [1] does not mean risk-free investment.

#### RECOMMENDED MINIMUM INVESTMENT HORIZON

|--|

#### MODEL ASSET ALLOCATION



#### **TOTAL RETURNS**

# **CHANGE IN PARTICIPATION UNIT VALUE**

2021



#### **FUND TOTAL RETURNS**

2020



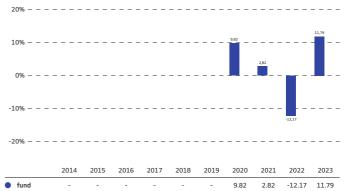
	1 m	3 m	6 m	12 m	36 m	60 m	120 m	from start year	max
<ul><li>fund</li></ul>	0.05	2.31	4.03	24.24	19.06	38.85	-	19.17	38.37

2022

2023

2024

#### ANNUAL FUND TOTAL RETURNS



# PORTFOLIO PROFILE OF THE UNDERLYING FUND

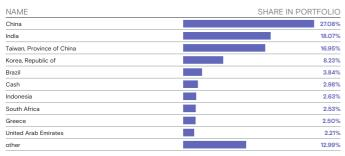
#### TOP HOLDINGS IN THE PORTFOLIO

NAME	SHARE IN PORTFOLIO
TAIWAN SEMICONDUCTOR MANUFACTURING	9.21%
INFOSYS LTD	2.85%
SAMSUNG ELECTRONICS LTD	2.72%
POWER GRID CORPORATION OF INDIA LT	2.53%
POWER FINANCE CORPORATION LTD	2.06%
PING AN INSURANCE (GROUP) CO OF CH	1.77%
KB FINANCIAL GROUP INC	1.65%
PICC PROPERTY AND CASUALTY LTD H	1.49%
CHINA MERCHANTS BANK LTD A	1.47%
COLGATE PALMOLIVE INDIA LTD	1.45%

# SECTORAL ALLOCATION

NAME	SHARE IN PORTFOLIO
Financial sector companies	29.52%
IT	23.85%
Industrial sector companies	8.80%
Consumer companies	7.38%
Public utility companies	5.78%
Communications	5.04%
Energy companies	4.62%
Consumer staples	3.88%
Commodities	3.80%
Pharmacy and healthcare sector companies	3.40%
other	3.92%

# GEOGRAPHIC EXPOSURE



# **OPEN CURRENCY POSITIONS**

NAME	SHARE IN PORTFOLIO
INR	18.14%
TWD	16.95%
HKD	15.71%
CNY	11.51%
KRW	8.23%
other	29.46%

#### **RESPONSIBLE INVESTING**

# BINDING ELEMENTS FOR THE FUND published in accordance with the SFDR regulation

# FIND OUT MORE Sustainability-related disclosures:



# **EXCLUSION**

The fund will exclude investment in issuers involved in activities including but not limited to production of controversial weapons, tobacco products, thermal coal mining and/or oil confe extraction oil sands extraction

#### **FUND**

"Fund" is a common term used to describe various forms of collective investment, including "sub-funds", which are part of our umbrella funds.

#### **BENCHMARK**

A reference index that helps evaluating fund management performance. The following may serve as a benchmark: stock market index, yield of specific treasury instruments or their combinations.

#### **PARTICIPATION UNIT**

The fund "issues" participation units to investors. They confirm the right to a certain part of the fund's assets and the exercise of other rights arising from participation in the fund. The value of a unit is determined by dividing the value of the fund's assets by the number of units held by all participants.

#### **PARTICIPATION UNIT CATEGORY**

The participation units of our funds may be available in different categories. They differ in the method and size of fees charged. The basic one is category "A", but there are also those that are sold under employee programs or individual pension accounts.

#### SFDR CLASSIFICATION

SFDR is Regulation (EU) 2019/2088 of the European Parliament and of the Council on sustainability-related disclosures in the financial services sector. SFDR includes a system of classifying investment products into one of three categories depending on the approach to sustainability issues. In Goldman Sachs TFI, products classified in accordance with Article 6 integrate sustainability risks into the investment process, products complying with Article 8 promote environmental and social aspects, and products classified in accordance with Article 9 have as their objective sustainable investments.

Read more at: www.gstfi.pl/o-nas/zrownowazony-rozwoj

#### **RATING OF ANALIZY ONLINE**

A comprehensive assessment of the fund by an independent analytical firm. The assessment consists of both quantitative parameters (e.g. effectiveness of the fund, repeatability of results, maximum capital drawdown) and qualitative parameters (e.g. the company's market position, transparency or human capital). The result of this analysis are stars (from one to five). The more of them there are, the better the quality of the fund.

#### MANAGEMENT FEES

A fixed management fee is the basic remuneration charged by an asset manager for managing a fund. It is set as a percentage charged on the assets of the fund under management on an annual basis. Some companies may also charge a variable fee if the conditions are met in the form of the manager achieving a certain level of performance measured in relation to a specific reference point (e.g. benchmark).

#### **DISTRIBUTION FEE**

This fee is the distributor's remuneration for intermediation in the sale of shares. It is set as a percentage charged on the amount deposited by investors. The amount of the distribution fee varies from distributor to distributor and usually decreases as the amount of capital paid into the fund increases.

# **WANT TO KNOW MORE?**



**SEE PORTFOLIO** COMPOSITION



GO TO GSTFI.PL OR ASK YOUR ADVISOR

#### **DISCLAIMER**

This document has been prepared by Goldman Sachs Towarzystwo Funduszy Inwestycyjnych S.A. (Goldman Sachs TFI) and is of a promotional nature. Goldman Sachs TFI has the permission of the Financial Supervision Commission to operate its business. The funds risk profile presented in this document is based on the methodology used in the document including key information. Top holdings, sectoral, geographic and currency allocations, and risk ratios the data are applicable to the Goldman Sachs Emerging Markets Equity Income source fund. Rates of return are of a historical nature. Neither Goldman Sachs TFI, nor Goldman Sachs Investment Funds quarantee that funds or sub-funds investment objectives will be achieved or that similar returns will be achieved in the future.

Investments in Goldman Sachs Investment Funds carry an investment risk, and participants have to take into account the risk of losing part of the investment. The individual return on investment is not identical with the investment return of the sub-fund and depends on the share value at the time of its sale and redemption by the sub-fund, and on the amount of collected handling fees and taxes due. Schedules of Fees and Charges are available at www.gstfi.pl.

This material is not an informational document required by law, it does not contain sufficient information to make an investment decision. Information about the Investments Funds managed by Goldman Sachs TFI and their investment risks prepared in Polish are included in the Information Prospectuses available at the registered office of Goldman Sachs TFI, at www.gstfi.pl, in the document including key information and Information for Clients of alternative investment fund available in the registered office of Goldman Sachs TFI, from Distributors and at www. gstfi.pl (https://www.gstfi.pl/informacje-i-dokumenty/dokumenty-funduszy/prospekty-informacyjne). Information related to Investors rights prepared in Polish are included in the Information Prospectuses available at the registered office of Goldman Sachs TFI, from Distributors and at www.gstfi.pl (https://www.gstfi.pl/informacje-i-dokumenty/dokumenty-funduszy/prospekty-informacyjne).

All Goldman Sachs SFIO Sub-Funds net asset value may be subject to high volatility because the sub-funds assets are invested in shares of open-end investment funds or in shares of foreign funds that invest in equity or debt securities of higher risk. Goldman Sachs SFIO Sub-Funds invest all their assets in shares of foreign funds managed by an entity of the Goldman Sachs TFI group, and in shares of open-end investment funds managed by Goldman Sachs TFI.

As part of our investment process, we may integrate ESG factors alongside traditional factors. The identification of a risk related to an ESG factor will not necessarily exclude a particular investment that, in our view, is otherwise suitable and attractively priced for investment, and we may invest in an issuer without integrating ESG factors or considerations into our investment process. Moreover, ESG information, whether from an external and/or internal source, is, by nature and in many instances based on a qualitative and subjective assessment. An element of subjectivity and discretion is therefore inherent to the interpretation and use of ESG data. The relevance and weightings of specific ESG factors to or within the investment process vary across asset classes, sectors and strategies and no one factor or consideration is determinative. Goldman Sachs Asset Management in its sole discretion and without notice may periodically update or change the process for conducting its ESG assessments and implementation of its ESG views in portfolios, including the format and content of such analysis and the tools and/or data used to perform such analysis. Accordingly, the type of assessments depicted here may not be performed for every portfolio holding. The process for conducting ESG assessments and implementation of ESG views in portfolios, including the format and content of such analysis and the tools and/or data used to perform such analysis, may also vary among portfolio management teams.

Please note that for the purposes Of the European Sustainable Finance Disclosure Regulation ("SFDR"), the product is an Article 8 product that promotes environmental and social characteristics. Please note that this material includes certain information on Goldman Sachs's sustainability practices and track record, at an organizational and investment team level, which may not necessarily be reflected in the portfolio. Please refer to the offering documents of any product(s) prior to investment, for details on how and the extent to which the product(s) takes ESG considerations into account on a binding or non-binding basis.

Compliance code: 376506-TMPL-06/2024-2056008